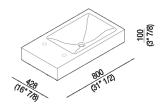




Washbasin cm 42,6 x 80 (16"7/8 x 31"1/2) with basin on the right $\label{eq:condition} \mbox{ACER0815084D}_$

design Benedini Associati, 2012

Marble or Cristalplant® biobased washbasin.



Rectangular washbasin in white Cristalplant® biobased or in white Carrara marble with or without tap holes and for mixer tap, free flow. Possible combination with storage units in the Flat XL range. Use .MET0563 or .MET0418L waste with .PLA0456 concealed siphon pipe. The washbasin can be delivered also in stone or marble types on demand, price to be calculated.

Height:	10 cm	3" 7/8 inches
Width:	80 cm	31" 1/2 inches
Weight:	20 kg	44 lbs
Depth:	42.8 cm	16" 7/8 inches
Packaging:	47 x 84 x 15 cm	18" 4/8 x 33" 3/4 x 5" 7/8 inches
Total weight:	23 kg	51 lbs

Note: The above measurements refer to the Cristalplant® biobased version, for the marble version the measurements are: Weight: 40 kg - 88 lbs Packaging: $52 \times 90 \times 30 \text{ cm}$ - 20" $1/2 \times 35$ " $3/8 \times 11$ " 3/4 Gross weight: 60 kg - 132 lbs

Finishes



White



White Carrara

Materials



Cristalplant® biobased

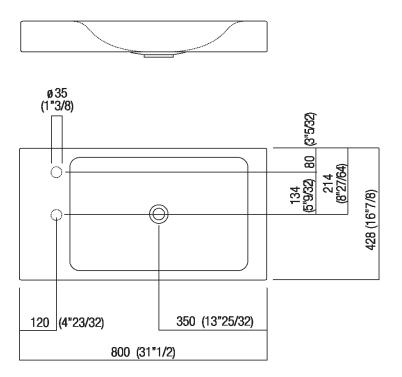


Marble





Main dimensions

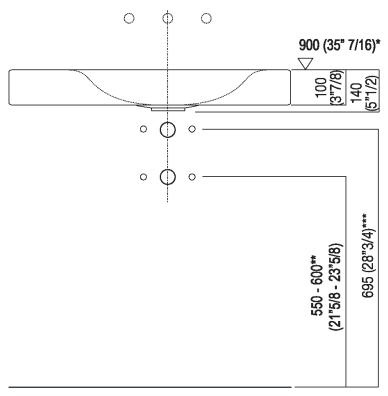








Installation notes



^{*} h.consigliata / advised h

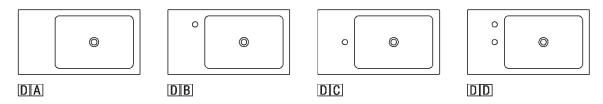
^{**} scarico per sifone a bottiglia / drain for bottle trap

^{***} scarico per sifone ad incasso .PLA0456 / drain for concealed waste trap .PLA0456





Drilling scheme



- D invaso a destra / basin of right
- A nessun foro / no hole
- B un foro / one hole
- C un foro / one hole
- D due fori / two holes

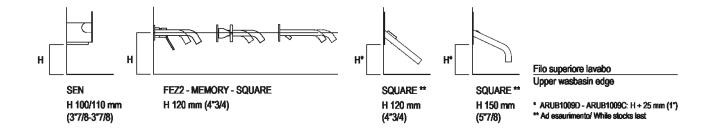




Tap position, recommended height

POSIZIONE RUBINETTERIA / TAP POSITION

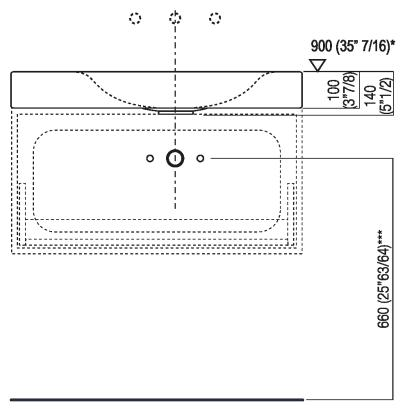
Altezza consigliata / Recommended height







Installation notes



^{*} h.consigliata / advised h

^{**} scarico per sifone a bottiglia / drain for bottle trap